### Mathematics

\*Practise counting up from 0 to 20 and back down from 20 to 0.

\*Listen to the days of the week song on Youtube-

https://www.youtube.com/watch?v=3txOr vuXIRg - see if you can listen and sing along. Discuss what day it is today, what day it was yesterday and what day it will be tomorrow?

\*Create your own clock (optional worksheet below)

\*Practise reading the time. Talk about the clock face, the long minute hand and the short hour time. Read the time to the hour (o'clock). Monday 4<sup>th</sup> May 2020

## Reception

Good morning Reception! This week we are going to continue with our new topic is 'Do Cows Drink Milk?'. Can you have a go at these different activities? Remember to keep me updated with your hard work. You can email us via the school email - <u>reception@woodstone.leics.sch.uk</u> Miss Pickering © Literacy

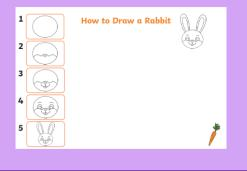
\*Practise Phonics sound cards and tricky word trucks. \*Listen to your child read. \*Have a go at today's daily phonics lesson (10.00am)https://www.youtube.com/channel/U CP\_FbjYUP\_UtldV2K\_niWw/videos?disable polymer=1 \*Listen to the story of myself reading 'Rabbits don't lay Eggs' (https://www.youtube.com/watch?v= 8Rw-5heRZrs). Discuss how Rupert felt throughout the story and why. Complete the worksheet (see below). Remember to sound out each work and use your Phonics.

### Weekly Rainbow Challenges

Reception - these are just like the rainbow challenges we would do in our classroom. You have 5 days to try and complete these extra challenges.

Other

Can you have a go at drawing your own rabbit.



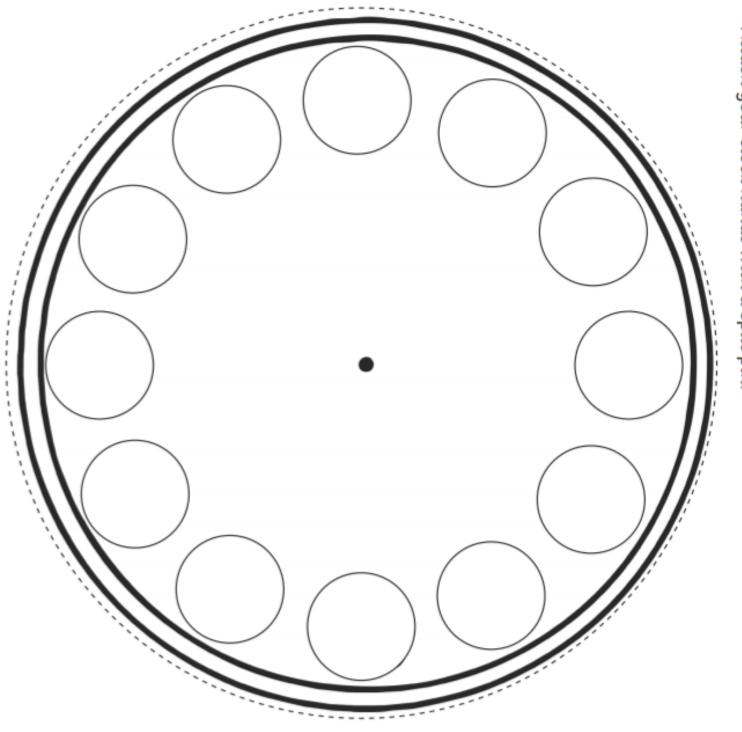
Where is the Lamb? See if you can search the picture for the hidden lamb.

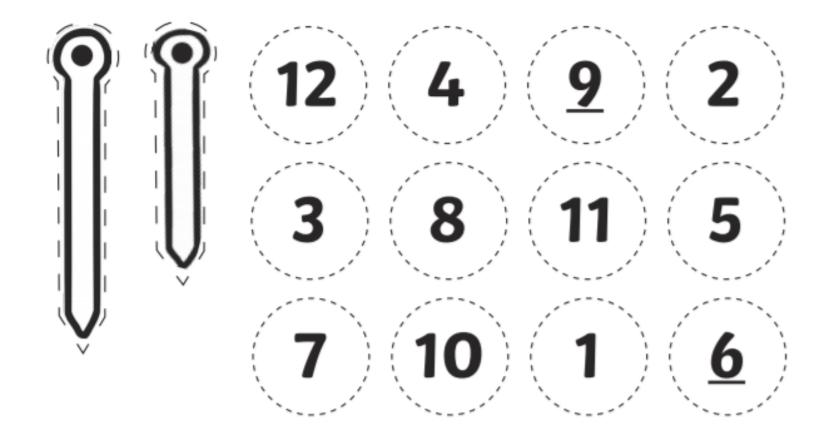
# **Clock Face Template**

You will need:

- Scissors
- A split pin

Cut out the clock face and the clock hands. Stick the numbers in the correct place. Attach your clock hands with a split pin.





L	
l	~
E	0.1
L	<b>M</b>
L	property.
Ł	~
L	property.
I	0.
L	teresty 6
r	permitta .
L	
L	100
	0.1
1	
L	
l	0
ŀ	100
l	0
ľ	-
I	_
Ł	
I	and the local division of the local division
L	
L	_
ŀ	_
l	Parts -
l	LD .
ь	_
ĺ	-
L	_
£	m l
í.	1.1.1
Ľ	10
	in the second
ŀ	pro-
ľ	1.00
L	W1-

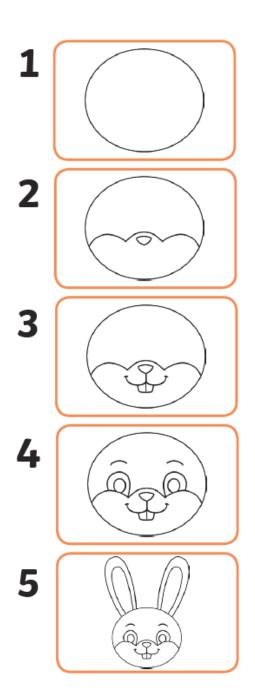
I can write about how Rupert feels throughout the story.

because	Rupert felt	because	Rupert felt



because

Rupert felt



# How to Draw a Rabbit

